







Adopted Budget 2019-2020



Budget Office

200 North Bernard Street • Spokane, WA 99201-0282 www.spokaneschools.org BudgetSPS@spokaneschools.org

Board of Directors

Susan Chapin, President SusanChapin@spokaneschools.org Term expires November 2019

Jerrall Haynes, Vice President JerrallHaynes@spokaneschools.org Term expires November 2021

Deana Brower

DeanaBrower@spokaneschools.org Term expires November 2019

Brian Newberry

BrianNewberry@spokaneschools.org Term expires November 2019

Michael Wiser

MikeWiser@spokaneschools.org Term expires November 2023



Shelley Redinger

Superintendent of Schools 354-7364

Linda McDermott

Associate Superintendent School Support Services 354-7318

Adam Swinyard

Associate Superintendent Teaching and Learning Services 354-5901

Mark Anderson

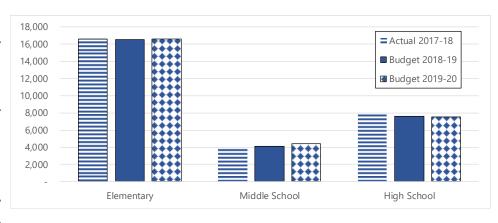
Associate Superintendent Capital Projects and Planning 354-5775

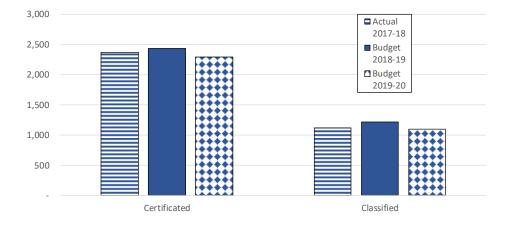
Brian Coddington

Director, Community Relations 354-7338

Budget At-a-Glance: Students and Staff

Actual	Budget	Budget	
2017-18	2018-19	2019-20	
16,571	16,510	16,565	
4,018	4,140	4,380	
7,882	7,600	7,545	
28,471	28,250	28,490	
432	430	425	
135	125	140	
982	990	1,010	
30,021	29,795	30,065	
	2017-18 16,571 4,018 7,882 28,471 432 135 982	2017-18 2018-19 16,571 16,510 4,018 4,140 7,882 7,600 28,471 28,250 432 430 135 125 982 990	

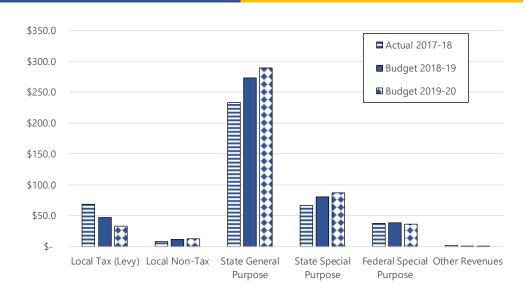


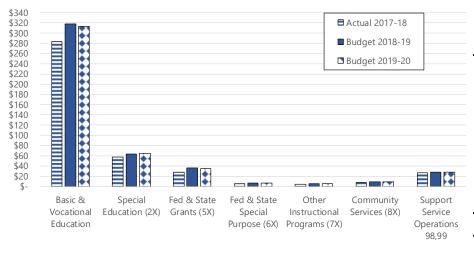


Employees	Actual	Budget	Budget	
Full Time Equivalent (FTE)	2017-18	2018-19	2019-20	
Certificated	2,373	2,439	2,287	
Classified	1,118	1,217	1,103	
Total	3,491	3,656	3,390	

Budget At-a-Glance: Revenue and Expenditures

Revenue Type	-	Actual 2017-18								Budget 2018-19		udget 019-20
Local Tax (Levy)	\$	68.1	\$	47.4	\$	32.8						
Local Non-Tax		8.4		11.8		13.0						
State General Purpose		233.4		273.1		289.5						
State Special Purpose		66.7		80.1		86.9						
Federal Special Purpose		37.3		38.8		36.7						
Other Revenues		1.6		1.2		1.0						
Total Revenue (in millions)		\$415.5		\$452.4		\$459.9						





Expenditure Type	Actual 2017-18		Budget 2018-19		Budget 2019-20	
Basic & Vocational Education	\$	284.0	\$	317.4	\$	313.1
Special Education (2X)		57.0		63.3		64.5
Fed & State Grants (5X)		28.0		35.9		35.0
Fed & State Special Purpose (6X)		5.8		6.4		6.2
Other Instructional Programs (7X)		3.8		5.3		5.2
Community Services (8X)		7.7		9.3		9.4
Support Service Operations 98,99		26.5		27.4		28.5
Total Expenditures (in millions)		\$412.8		\$465.0		\$461.9

Budget At-a-Glance: Expenditures by Activity

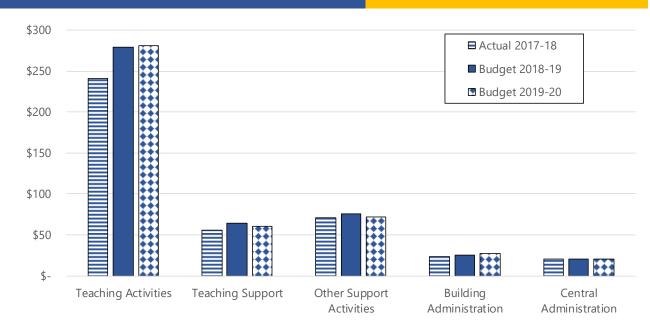
Teaching Activities – Classroom instruction and instructional assistants, extracurricular activities

Teaching Support – Counselors, library staff, nurses, curriculum, curriculum development, instructional professional development, student safety, etc.

Other Support Activities – Food service operations, pupil transportation, insurance, information systems, printing, facilities maintenance & operations, utilities, warehouse and Express childcare (includes RSN grant)

Building Administration – Principal's office: duties assigned to the principal, assistant or vice principal, and secretarial/clerical assistants, to coordinate and manage the operation of a school building

Central Administration – Supervision of instruction, food service, facilities, transportation, Board of Directors, superintendent's office, governmental relations, business office, human resources, community relations, legal and audit fees, election costs



Expenditures by Activity	Actual 2017-18	Budget 2018-19	Budget 2019-20	
Teaching Activities	\$ 241.4	\$ 278.7	\$ 281.0	
Teaching Support	55.9	64.4	61.0	
Other Support Activities	70.9	75.3	71.9	
Building Administration	23.9	25.8	27.7	
Central Administration	20.7	20.8	20.3	
Total Expenditures (in millions)	\$412.8	\$465.0	\$461.9	